

# Installation guide

# Packing bags

Viano
V-Klasse
Vito
Marco Polo Activity
Marco Polo Horizon

Watch the video:


https://www.youtube.com/watch?v=ridWYBkQs9k

### Disassembly curtains:





The curtain rods (pic. 1) can be disassembled. The fixed curtain rails (pic. 2) can't be disassembled and the packing bags are not possible.




To dismantle the curtain rod, remove the cap in the middle of the rod (pic. 3 + 4).




Loosen the screw with a screwdriver (pic. 5).





When the screw is out, you can slide the rod to the left and right for take out (pic. 6 + 7).

## Packing bag preparation:



Before installation, the back plate of the pocket must be positioned correctly.

Due to shipping, the back plate can slip under the top/bottom plate of the pocket.

Press against the top/bottom plate until the back plate rests behind it (pic. 8).



Take notice of the correct side: the VanEssa logo shows towards the boot (pic. 9).

#### Tip:

In order to avoid moisture behind the bags, take them out from time to time and let them dry during the day.

#### **Installation:**



Fold the lateral flap and place the bag in the window with the bag flush with the inner side of the window.

Thread the back plate of the bag behind the rubber lip at the top, then at the bottom.

Push the bag in the direction of the boot. The slot fits exactly around the window engine, in case you have one (pic. 10).



Now fold the flap back to the window and press it on so that it finds support behind the rubber lip (pic. 11).




As an aditional tilt prevention, you can fix the cord on the hook under the handhold. open the zipper of If neccessery, you can open the upper compartment and push the bag a little upwards (pic. 12).

#### Note:


The hook is not present on every model or is in a different position that cannot be used.



In addition, you can place the aluminum support bar between the vehicle lining and the window (pic. 13).







Important objects such as the cell phone (pic. 14a), keys (pic. 14b) or sunglasses (pic. 14c) can be deposited at the additional applications.

If you have any further questions please contact us: +49 (0) 8063 / 20 760 - 0 oder info@vanessa-mobilcamping.de